Mouse Anti-Human Beta 2 Microglobulin Monoclonal Antibody Datasheet

Product Name: mAb anti-Human Beta 2 Microglobulin Clone No.: D2E9

Catalogue No.: MO-M40021C Quantity: 0.5 mg/vial

Description: Mouse monoclonal antibody to human

beta 2 microglobulin (B2MG)

Purification: Protein G affinity purified

Product Type: Primary antibody-**Capture** antibody in

matched antibody pair.

Target Protein: Human beta 2 microglobulin (B2MG)

Immunogen: Highly purified beta 2 microglobulin from

human urine

Fusion Sp2/0-Ag14

Myeloma:

Species Human, others not tested

Reactivity:

Host / Isotype: Mouse, IgG1 Kappa

Formulation: Lyophilized from a solution in 0.01M PBS,

pH 7.2

Reconstitution: Double distillated water is recommended

to reconstitute the antibody.

Storage: Store at -20°C

Research Renal disease, plasma cell cancer

Area:

Background: Human beta 2 microglobulin (B2MG) is a

component of major histocompatibility complex 1 (MHC1). It is abundant at the surface of lymphocytes and exists at the surface of all cell types except red cells and platelets. B2MG is normally filtered out of blood through glomeruli, but the

process is impaired in patients with renal diseases. Elevated B2MG level is implicated with lymphoma, multiple myeloma, renal diseases, viral infections


and auto-immune conditions.

Applications: ELISA: In combination with HRP

conjugated anti-B2MG mAb clone D3A2 (Cat. No. MO-M40021F), clone D2E9 can be used as capturer in Sandwich ELISA

for B2MG detection.

Western Blot:



Detect 100ng recombinant human B2MG antigen (left lane) and Jurkat cell

This product is for LABORATORY RESEARCH USE and further manufacture ONLY, and cannot be administrated to human and animals for use in diagnostic and therapeutic procedures.

Manufactured by ANOGEN - A Division of YES Biotech Laboratories Ltd.

Page 1 of 2 page(s)

S7.5 (03)



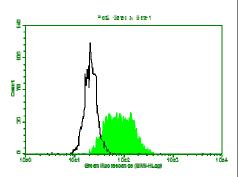
ANOGEN - A Division of YES Biotech Laboratories Ltd.

2355 Derry Road East, Unit 23, Mississauga, ON, Canada L5S 1V6 • Tel: (905) 677-9221 • Fax: (905) 677-0023

References:

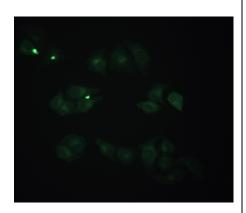
lysate (middle lane) using anti-human B2MG mAb clone D2E9 at $1\mu g/mL$ dilution. The molecular weight of B2MG is about 13-14KD.

Fluorescence Flow Cytometry:



Above is the histogram of Hela cells strained with mouse anti-B2MG mAb clone D2E9 and fluorescence labelled secondary antibody. Black line histogram represents Hela cells stained with isotype control, mouse anti-TB 38Kd antigen mAb (MO-I40021D, B12F8) and fluorescence labelled secondary antibody.

Immuno-fluorescence staining:



Staining of methanol-fixed Hela cells by

Immunocytochemistry: Mouse anti-Human B2MG monoclonal antibody (D2E9) 1:50 (20ug/mL).

If research is published using this product, please inform Anogen in order to cite the reference on this datasheet. Anogen will provide one unit of product in the same category as gratitude.

This product is for LABORATORY RESEARCH USE and further manufacture ONLY, and cannot be administrated to human and animals for use in diagnostic and therapeutic procedures.

Manufactured by ANOGEN - A Division of YES Biotech Laboratories Ltd.

S7.5 (03)